# **Bioactive Compounds of Fresh and Dried** *Pleurotus ostreatus* **Mushroom**

Eman Mostafa Mohamed<sup>\*</sup> and Fatma Ali Farghaly

Botany and Microbiology Department, Faculty of Science, Assiut University, P.O. Box.71516, Assiut, Egypt

**Abstract:** Chemical composition of the fresh and dried mushroom *Pleurotus ostreatus* and their bioactive secondary metabolic products were studied. The ethanolic extracts of the *P. ostreatus* cultivated on rice straw supplemented by wheat bran were studied by Gas Chromatography/Mass Spectrometry (GC/MS) analysis. A total of hundred and seven metabolites were detected in tested samples. These include 56 metabolites only detected in fresh sample, 37 metabolites could be classified into nine chemical groups including 2 metabolites related to acids, 5 alcohols, 27 alkane, 3 amides, 27 esters, 8 fatty acids, 4 terpenoids, 29 heterocyclic and 2 phenols. The bioactivity of the metabolic products could be classified: anticholesterol, anticancer and essential fatty acids which support human health. On comparison between fresh and dried *P. ostreatus* samples, we found that the high number of metabolites was recorded in the fresh server extract. Fifty five aroma compounds were recorded and including (27 esters, 9 ketones, 7 thiols, 5 alcholos, 4 terpenoids, 2 phenols and 1 aldehyde). The selenium content in *P. ostreatus* samples was measured by using ACAL –APR -51-00 test methods and showed that the fresh sample has 58.24 mg/kg but the dry sample has 100.31 mg/kg.

Keywords: Mushroom, *Pleurotus ostreatus*, Chemical profile, Bioactive metabolites.

### **1. INTRODUCTION**

*Pleurotus ostreatus* (Jacq. ex Fr.) [1], Paul Stamets mycologist who uses the tree oyster mushroom name. *Pleurotus ostreatus* was first cultivated in Germany during the first World War and is now grown commercially around the world for food [2], by now it is widely used all over the world [3]. It is a widely edible wild and cultivated mushroom. It has anise odor due to the presence of benzaldehyde which smells more like almonds. Therefore, it used as a food with good flavor, and take as ingredients in many other food industries [4].

*Pleurotus ostreatus* have highest nutritional value depend up on the presence of high level of essential amino acids (arginine, alanine, glutamine, and glutamic acid), carbohydrates (no starch, but found the glucans, mannitol and trehalose), water content (from 80 to 90%), protein (40%), vitamin B,C,D,K, thiamine, riboflavin, folic acid and niacin [3,5], minerals (Ca, P, Fe, K, Mn, Cu, Zn, Mg and Se [6]. In addition, it include also essentials unsaturated fatty acids including oleic, linoleic, α-linolenic and palmitic acids [7,8].

In addition, *P. ostreatus* has low calories (each 100 g have 28 k/Cal) and sodium. Therefore, this mushroom has high medicinal value and used for many years in folk medicine. It has numerous bioactive metabolites used as the largest untapped sources of

E-mail: emanscience@gmail.com

powerful and new pharmaceutical products. It has gastronomic, nutraceutical properties [9,10]. It is preventing many diseases such as anti- (hypertension, cholesterol, atherosclerosis, cancer, viral and thrombotic) and immunomodulating agents [11]. The presence of folic acid which is used in the treatment of anemia. Sodium to potassium ratio (Na:K), is suitable for people with hypertension, diabetes, and obesity. Anticholesterol and heart disease metabolites including essential fatty acids and statins [4]. Polysaccharides, terpenoids, fatty acids, amino acid, steroids, and phenols were act as anticancer agents [12,13]. Glycoprotein's or polysaccharide-peptides such as lectins act as anticancer and immune enhancer according to [13-16]. Pleurotus ostreatus has 8 to 10 % fiber and used for reducing the body weight and hypertensive. The high level of K induced lowering of elevated blood pressure and reduces the risk of stroke. About 20 to 40 % of the daily value of Cu that has cardio-protective properties. Enhancement of health and fitness, can be classified into the category of dietary supplements/ mushroom nutriceuticals [9]. Patel et al., [17] reported that the P. ostreatus have numerous active metabolites which used in prevention and treatment numerous human diseases, these metabolites act as anti-(ageing, cholesterol, hyperglycemic, hypotensive, inflammatory, immunodeficiency, microbial, mutagenic, neoplastic, oxidant and tumor), it also act as hepatoprotective and immunomodulatory agents. Antioxidant and antimicrobial activities found when the presence of AAPH (2,20azobis-2-amidino-propane dihydrochloride), β-carotene and DPPH (1,1-diphenyl-2-picrylhidrazyl). Antioxidant

<sup>\*</sup>Address correspondence to this author at the Botany and Microbiology Department, Faculty of Science, Assiut University, P.O. Box 71516, Assiut, Egypt; Tel: +20146777207; Fax: +2-088-2342708; E-mail: emanscience@nmail.com

metabolites includes phenolic compounds specially flavonoid and organic acids. Antimicrobial agents includes glycosphingolipid, sugar alcohols (mannitol), lipopolysaccharides, thioacetamide proteins specially hemolysin and ubiquitin. Phenols including "benzoic trans-3,4-dihydro-3,4,8-trihydroxynapthalenacid. 1(2*H*)-one, 4-hydroxybenzal dehyde, indolo-3carboxylic acid, DHN-melanin, L-phenylalanine, transcinnamic acid, β-hydroxy-phenyl-propionic acid and flavonoids (catechin, guercetin, chrysin) found in the P. ostreatus [9,17]. Also Oyetayo and Ariyo [18] reported that the phenolic compounds in wild P. ostreatus has antioxidant and antimicrobial activity. Edible P. ostreatus have been part of human diet for centuries and known to be medically active in several therapies, such as antitumour, antibacterial, antiviral, haematological and immunomodulating treatments. The therapeutic effect had been linked to the presence of bioactive compounds in mushrooms. Some of these bioactives include glycolipids, aromatic phenols, fatty acid derivatives, polyacetylamine, polyketides (lovastatin), sesquiterpenoids, polysaccharides (glucan, pleuran and pyran) and many other substances [17, 18].

*Pleurotus* membranes and cell walls are riches by selenium [19], also incorporation into proteins reveals a great potential to improve the nutritional value of the *P. ostreatus* [20]. The recommended dose for an adult is 55 mg/day selenium which act as antioxidant, reduces the risk of prostate cancer and also act as immune enhancer [19-25].

This investigation was designed to study the chemical compositions of the *P. ostreatus* strain AUCU cultured on rice straw with wheat bran substrate by GC/MS analysis. Recorded their bioactive metabolites, show common and IUPAC names, their bioactivity and classified into different groups such as anticancer, anticholesterols, healthy essentials and flavoring agents.

### 2. MATERIALS AND METHODS

### 2.1. Collection of *P. ostreatus* Samples

Fresh and air dried (through one year at room temperature) samples of *P. ostreatus* strain cultivated on rice straw substrate supplemented by 2-5% from the each wheat bran and CaCO<sub>3</sub> were obtained from Assiut University Agricultural Mushroom Centre, Faculty of Agriculture, Assiut, Egypt (the original spores were obtained from the Egyptian National Center for Agricultural, Cairo, Egypt). Samples were processes within a maximum of 1-2 days after harvesting.

### 2.2. Extraction of the Samples

Fresh and air dried samples of the whole mushroom were divided into 100g for ethanolic extraction by homogenized for 10 min. in a high-speed blender at 16.000 rpm with 500 ml 95 % ethanol (by volume), 50 mL/500 ml flask. The mixture was filtered through Whatman filter paper no. 2 and dried by Na<sub>2</sub>SO<sub>4</sub> anhydrous. The extraction procedure was repeated three times. The ethanolic extracts were combined, washed, filtered and concentrated to near dryness [16].

## 2.3. Detection of Chemical Compositions of *P. ostreatus* Ethanolic Extracts by (GC/MS)

The chemical compositions of the ethanolic extracts of two *P. ostreatus* (fresh and dry) samples were detected by GC/MS analysis [16,18,26-28].

# 2.4. Determination of the Selenium by Galvanometric Methods

Galvanometric method was used to determine the selenium in fresh and dried *P. ostreatus* samples [10,16,29].

Analysis of the ethanolic extract was performed using Agilent GC/MS, Model: 6890 N/5975B (Agilent Technologies, Palo Alto, CA, USA) and selenium determination determined at the analytical Chemistry Unit, ACAL, Chemistry Department, Faculty of Science, Assiut University, Assiut, Egypt.

### 3. RESULTS AND DISCUSSION

Results show that one hundred and seven metabolites were detected by GC/MS analysis in fresh and dry *P. ostreatus*. Fifty six metabolites were only detected in fresh sample. However 37 metabolites were detected in dry sample and 14 metabolites were found in both samples. The detected metabolites can be classified into nine chemical groups including 2 metabolites related to acids, 5 alcohols, 27 alkane, 3 amides, 27 esters, 8 fatty acids, 4 terpenoids, 29 heterocyclic and 2 phenols (Tables **1-3** and Figures **1-4**).

### 3.1. Acidic Metabolites

Two acidic metabolites including benzene,1-chloro-4-methoxy- (0.8 mass fractions) and benzene acetic acid (0.3 mass fractions). Benzene acetic acid act as active plant hormone, possessing a honey-like odor in low concentrations and used in some perfumes, also it used as precursor of penicillin G production. It is also employed to treat type II hyperammonemia to help

### Table 1: Total Number, Mass Fractions of the Detected Metabolites (IUP Name and Different Chemical Groups) Determinates by GC/MS Analysis in Fresh and Dry P. ostreatus)

	Fresh	Dry	IUP name of the detected metabolites and their different chemical groups					
Acids	0.08	-	benzene,1-chloro-4-methoxy-					
	0.03	-	benzeneacetic acid					
	0.69	-	tetrapentacontane,1,54-dibromo-					
	0.49	-	heptacosane					
	0.37	0.01	hexadecane					
	0.35	-	hexatriacontane					
	0.25	0.02	dodecane					
	0.25	-	docosane					
	0.22	-	Pentadecane					
	0.19	-	3-ethyltetracosane					
	0.19	-	tridecane					
	0.18	-	9-octylheptadecane					
	0.14	-	triacontane					
	0.13	-	tetratriacontane					
ŝ	0.12	0.01	nonadecane					
Alkanes	0.10	0.12	7,9-di-tert-butyl-1-oxaspiro[4.5]deca-6,9-diene-2,8-dione (alkenone)					
A	0.09	-	7-hexyl- docosane					
	0.09	0.02	eicosane					
	0.08	-	heptadecane					
	0.08	0.08	tetracosane					
	0.08	0.04	octadecane					
	0.08	0.02	undecane					
	0.07	-	octacosane					
	0.24	-	2,2'-bi-1,3-dioxolane,4,4,4',4',5,5,5',5'-octamethyl-					
	-	0.21	2,2-dideutero-heptadecanal					
	0.14	-	ethane,1,1-dichloro-2,2-difluoro-;					
	0.12	-	ethane,2,2-dichloro-1,1,1-trifluoro-;					
	0.10	-	15thane, chlorotrifluoro-					
	-	0.01	2-pentanone,5-(acetyloxy)-					
	0.16	-	9-phenanthrenol,4b,5,6,7,8,8a,9,10-octahydro-1,3,4-trimethoxy-4b,8,8-trimethyl-2-(1-methyl ethyl)					
S	0.13	-	(2Z,13E)-2,13-octadecadien-1-ol					
Alcohols	-	1.50	3,4,6,7-tetramethylidenebicyclo[3.2.1]octan-2-exo-ol					
A	0.01	-	cyclohexanol, 1 <i>R</i> -4-acetamido-2, 3- <i>cis</i> -epoxy					
	0.02	-	1,3-benzenediol,5-pentyl					
SS	-	1.21	N-1,N-1-dimethyl-N-2-N-pentylformamidine					
Amides	0.02	-	N-methylmaleamic acid					
A	0.32	-	1-naphthalenecarboxamide, N-(3-chlorophenyl)					

### (Table 1). Continued.

-     29.19     9,12-octadecadienoic (Z, Z) [ Cis-linoleic acid]       -     0.05     9-octadecenoic (Z) [ Oleic]       -     6.21     9-octadecenamide, (Z) [cis-linoleic amide]       -     6.98     bexadecanoic [Dalmitic acid]							
- 6.21 9-octadecenamide, ( <i>Z</i> ) [ <i>cis</i> -linoleic amide]							
B     -     6.98     becadecapoic (palmitic acid)							
	hexadecanoic [palmitic acid]						
Solution     -     6.98     hexadecanoic [palmitic acid]       Image: Solution of the second seco							
- 0.21 dodecanoic [lauric acid]							
- 0.32 tetradecanoic [myristic acid]							
- 0.04 pelargonic [nonanoic acid]							
5.98     18.53     linoleic acid ethylester							
5.04 2.59 9,12-octadecadienoic acid ( <i>Z</i> , <i>Z</i> )-,2-hydroxy-1-(hydroxymethyl) ethyl ester							
3.32 3.34 hexadecanoic acid, ethyl ester	nexadecanoic acid, ethyl ester						
1.68 - didecyl phthalate	didecyl phthalate						
1.53 - 2-ethylhexyl methacrylate							
1.41 - di-hexylphthalate							
0.99 - ethyl oleate							
0.41 - 1,2-benzenedicarboxylic acid,butyl-8-methyl nonyl ester							
0.25 0.39 pentadecanoic acid,ethyl ester							
0.23 - 1,2-benzenedicarboxylic acid, ditridecyl ester							
0.18 - 1-heneicosyl formate							
0.10 - I-proline, <i>N</i> -ethoxycarbonyl-,butyl ester							
0.10 - sulfurous acid, hexyl octyl ester							
9 9 0.05 - sulfurous acid, butyl dodecyl ester							
0.05 - 6-tetradecanesulfonic acid, butyl ester							
0.03 - cyclohexanecarboxylic acid,2,2-dimethyl propyl ester	cyclohexanecarboxylic acid,2,2-dimethyl propyl ester						
- 1.16 proopyl-trans-4-[trans-4-(trans-4- propylcyclohexyl)cyclohexyl]cyclo hexane-carboxylat	te;						
- 0.53 butyl citrate							
- 0.39 hexadecanoic acid,2-hydroxy-1-(hydroxyl methyl) ethyl ester							
- 0.25 2,4,6-tribromophenyl decanoate							
- 0.17 butanoic acid, ethyl ester							
- 0.11 2-ethylhexyl methacrylate							
- 0.10 5.β-cholan-24-oic acid,3.αhydroxy-,methyl ester,trifluoro acetate							
- 0.06 1,2-benzenedicarboxylic acid,bis(2-methyl propyl) ester							
- 0.06 1,2-benzenedicarboxylic acid,dibutylester							
- 0.06 methyl-N-hydroxybenzenecarboximidoate							
- 0.05 methyl-2,8-dimethylundecanoate							
47.21 10.04 ergosta-5,7,22-trien-3-ol, (3β,22 <i>E</i> )							
$\begin{array}{c ccccccccccccccccccccccccccccccccccc$							
$ \begin{array}{c} \begin{array}{c} \begin{array}{c} \\ \\ \\ \end{array} \end{array} \\ \begin{array}{c} \\ \\ \end{array} \end{array} \\ \begin{array}{c} \\ \\ \end{array} \\ \begin{array}{c} \\ \\ \end{array} \\ \begin{array}{c} \\ \\ \end{array} \end{array} \\ \begin{array}{c} \\ \\ \end{array} \\ \begin{array}{c} \\ \end{array} \\ \begin{array}{c} \\ \\ \end{array} \\ \begin{array}{c} \\ \end{array} \\ \end{array} \\ \begin{array}{c} \\ \end{array} \\ \begin{array}{c} \\ \end{array} \\ \end{array} \\ \end{array} \\ \begin{array}{c} \\ \end{array} \\ \end{array} \\ \end{array} \\ \begin{array}{c} \\ \end{array} \\ \end{array} \\ \end{array} \\ \end{array} \\ \begin{array}{c} \\ \end{array} \\ \end{array} \\ \end{array} \\ \end{array} \\ \begin{array}{c} \\ \end{array} \\ $							

#### (Table 1). Continued.

i able 1). Co	minueu.						
	-	1.7	3-(2-indolyl)isocoumarin				
	-	0.05	N,N-dimethyl-2H-pyran-2-iminium chloride				
	0.01	-	2-methylpiperidine				
	0.23	-	propionaldehyde, ethylhydrazone				
	0.26	-	3-pyridinecarboxamide				
	0.46	-	N-[3-methylaminopropyl]aziridine				
	0.02	-	3-pyridinecarboxylic acid				
	-	0.22	pyrrolo[1,2-a]pyrazine-1,4-dione,hexahydro-3-(2-methylpropyl)				
	0.33	-	2-ethoxycarbonyl-5-oxopyrrolidine				
	0.07	-	4-amino-2,6-dihydroxypyrimidine				
	-	0.04	1H-pyrazole,3-ethyl-4,5-dihydro				
	-	0.10	5-methyloxazole				
	0.06	-	4,6-dimethoxy-3-phenylindole				
clic	-	0.03	9-acetyl-3-methoxy-1,2-dimethyl-9H-carbazole;				
Heterocyclic	0.14	-	1,3-propanediamine, <i>N</i> , <i>N</i> -dimethyl				
Hete	0.02	-	oxo-1-(1-pyrrolidinyl)-6-octadecanone				
	0.33	-	2,5-pyrrolidinedione				
	0.50	-	7-benzylidene-6-(biphenyl-2-yl)-6,7-dihydropyrrolo[3,4-b]pyridin-5-one				
	0.06	-	2-amino-1-methyl-1H-imidazole-4,5-dione				
	0.34	-	2(3H)-furanone, dihydro-3-hydroxy-4,4-dimethyl-				
	0.20	-	3,9-dimetyoxy-1,11-dimethylbenzo(1,2-B:5,4-B')bisbenzofuran-6,12-dione				
	0.22	-	nepenthone B				
	-	0.13	7,9-di-tert-butyl-1-oxaspiro[4.5]deca-6,9-diene-2,8-dione				
	-	0.16	3,5,5-trimethyl-2-hydroxy-1-cyclohexanone-2-ene				
	-	0.70	3-butyl-thiophene-1,1-dioxide				
	0.01	-	2-naphthalenecarboxamide, N-5H-1,3,2,4-dithia(3-S/V)diazol-5-ylidene				
	-	0.32	$[1S-(1\alpha,5.\alpha)-6.\alpha-methyl-6.\beta-(4-methyl-3-penten-1-yl)-3-azabicyclo[3.1.0]hexan-3-one$				
	0.03	-	4-oxazolidinone,3-ethyl-2-thioxo				
	-	0.05	disulfide, di-tert-dodecyl				
slo	-	0.71	2,5-di-tert-butylphenol				
Phenols	0.11	-	phenol,2,4-bis(1,1-dimethylethyl)				

Total detected metabolites = 107, In the both sample = 14, In fresh sample only= 56, In dry sample=37.

reduce the amounts of ammonia in a patient's bloodstream by forming phenylacetyl-CoA, which then reacts with nitrogen-rich glutamine to form phenylacetyl glutamine which secreted by the patient's body.

### 3.2. Alcoholic Metabolites

From fresh samples, five metabolites were classified as an alcohols recorded in fresh sample and ranged between (0.16-0.0) mass fraction, except (3,4,6,7tetramethylidenebicyclo [3.2.1]octan-2-exo-ol) was the only alcohol recorded in dry sample. Alcohols act as flavoring agents, antifreeze, antiseptics, fuels, preservative, solvents, antioxidant and antimicrobial [16].

### 3.3. Alkanes Metabolites

Twenty seven alkanes were recorded including 25 alkanes in the fresh sample and fluctuated between

### Table 2: The Number of the Different Detected Metabolites Determinates by GC/MS Analysis in Fresh and Dry P. ostreatus (Summarized from Table 1)

Metabolites	Heterocyclic		Alkane		Ester		Fatty Acid	Alcohols	
Kind of the Sample	Fresh	Dry	Fresh	Dry	Fresh	Dry	Dry	Fresh	Dry
No. in fresh & dry	18	11	21	8	16	15	8	4	1
Fluctuated between	0.01-0.5	0.5-1.7	0.08 - 0.69	0.1- 0.08	5.98-0.0.03	18.53-0.1	29.19-0.04	0.16-0.01	1.5
Total number	29		27		27		8	5	
Metabolites	Terpenoids		Amids		Acids		Phenols		
Kind of the Sample	Fresh	Dry	Fresh	Dry	Fres	h	Fresh	Dry	,
No. in fresh & dry	3	3	2	1	2		1	1	
Fluctuated between	47.21-0.88	10.04-0.99	0.32 -0.02	1.21	0.03-0	.08	0.11	0.71	l
Total number	4		3		2		2		

### Table 3: The Number of the Different Aroma Compounds Detected by GC/MS Analysis in Fresh and Dry P. ostreatus (Summarized from Table 1)

Chemical Groups	Esters	Ketones	Thiols	Alcohols	Terpenoids	Phenol	Aldehydes
Total No. of Compounds	27	9	7	5	4	2	1

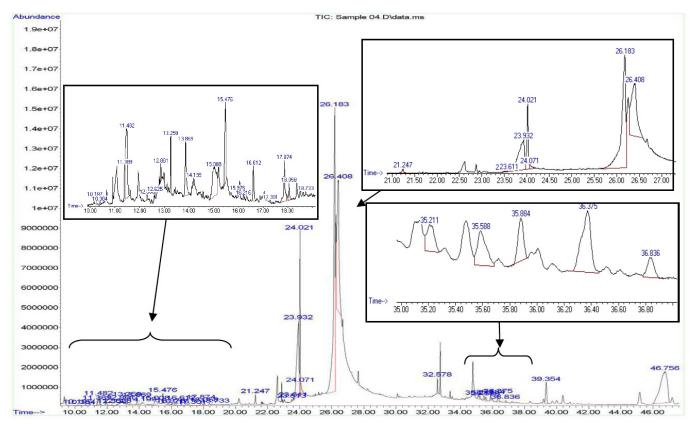


Figure 1: GC/MS analysis of different detected metabolites in dry P. ostreatus sample.

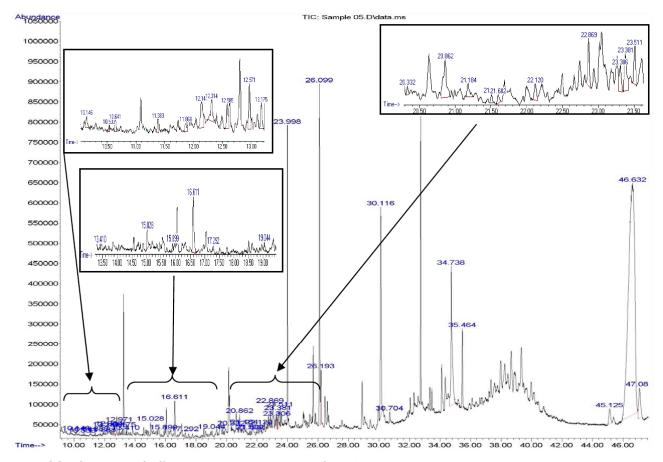


Figure 2: GC/MS analysis of different detected metabolites in fresh P. ostreatus sample.

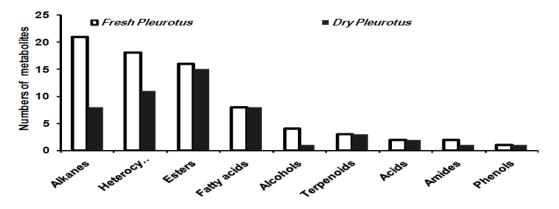


Figure 3: Numbers of different detected metabolites which determined by GC/MS analysis in both fresh and dry *P. ostreatus* samples.

0.69 - 0.07, but the dried sample recorded ten alkanes in low concentrations from 0.08 - 0.01. Eicosane (CAS) recorded 0.09 and 0.02 fraction in fresh and dried sample, respectively. Dried sample recorded 2,2dideutero-heptadecanal at 0.21 fraction. Zawirska-Wojtasiak *et al.*, [33] reported that three main eightcarbon atom volatiles (3-octanone, 3-octanol and 1octen-3-ol) were detected in different *P. ostreatus* strains as aroma volatiles metabolites. Paltel *et al.*, [17] recorded the presence of eicosanoids in *P. ostreatus* samples.

### 3.4. Amides

Three amides were detected including two in fresh samples ranged between 0.02 -0.32 but *N*-1,*N*-1-dimethyl-*N*-2-*N*-pentylformamidine only was detected in dry sample at 1.21 mass fraction. Eman [16] and Paltel *et al.*, [17] proved that the phosphoric-triamid recorded

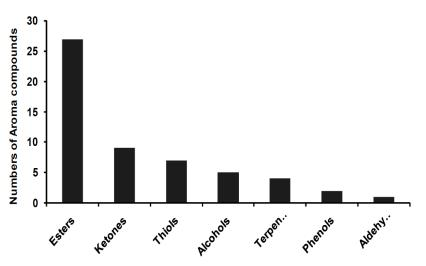


Figure 4: Numbers of aroma compounds which determined by GC/MS analysis in fresh and dried P. ostreatus samples.

in the *Agarics bisporus* and reported that this compounds act as antioxidant and anticancer agents.

### 3.5. Esters

Twenty seven esters were recorded including 16 esters in the fresh sample and fluctuated between (0.03-5.98). However, dried sample recorded 15 esters reached to higher mass fractions (0.01–18.53) Tables 1 and 2. The esters enhancement the different fruit fragrance such as methyl-butyrate (apple fragrance), methyl butanoate (pineapple), ethyl butyrate (orange), ethyl butanoate (pineapple), pentyl-butyrate (pear), pentyl-butanoate (apricot) are reported elsewhere [30-33].

### 3.5. Fatty Acids

Eight free fatty acids were detected only in dry sample, it were ranged between 0.04 - 29.19 mass fractions. The recorded fatty acids includes two  $\omega$ unsaturated (Cis-linoleic 29.19, Cis-linoleic amide 6.21 and oleic 0.05) and five saturated fatty acids which includes (palmitic 6.98, pentadecanoic 1.36, myristic 0.32, lauric 0.21, nonanoic 0.04 mass fractions). The P. ostreatus is riches by fatty acids these results were recorded by many authors [12,13,16,17,34]. Palmitic acid represented 5-14, stearic 0.8-5.5, oleic 2.9-22; linoleic 5.7-65 mg/kg according to Barros et al. [35], palmitic and stearic acids and their unsaturated derivatives palmitoleic, oleic, linoleic and linolenic acids [36], saturated fatty acids specially linoleic, linolenic, oleic, myristic, palmitic, palmitoleic and heptadecenoic [37,38]. Fatty acid composition in the P. ostreatus includes linoleic acid concentrations are ranged from 13% to 59%. The other major fatty acids were, respectively, palmitic, oleic, stearic and arachidoic acids. Linolenic acid levels were low [11]. Four fatty acids and their derivatives including linoleic, oleic, stearic, palmitic and their corresponding methyl esters [9,17].

Samples	Value mg/kg
Fresh Pleurotus	58.236
Dry Pleurotus	100.306

#### Table 4: Detected Selenium by Using Test Methods ACAL-APR-51-00

### 3.6. Terpenoids

Four terpenoids related metabolites were detected ergosta-5,7,22-trien-3-ol, including (3.β.,22E) represented as (47.21 in fresh and 10.04 mass fraction in dry sample), (22E)-ergosta-5,7,9(11),22-tetraen-3.β.ol (0.88 in fresh and 0.99 mass fraction in dry sample), ergost-5,8(14)-dien-3-ol; was reached to about 1.48 in fresh sample and D-xenialactol also detected in dry sample at 0.02 mass fraction. Ergothioneine, dimethylhydrazine, gosterol. N,N,Ntrishydrazinecarbonyl all these metabolites are act as antioxidant and anticancer agents [16,17]. Triterpenoids (sterols and steroids) have many bioactive actions including anti-(oxidant, cancer cholesterols, cardiovascular, and inflamatory), health support agents and immune enhancer [17,39]. Recently, El Enshasy and Hatti-Kaul [40] reported that the mushroom terpenoids act as immunomodulatory agents.

### 3.7. Heterocyclic Metabolites

It is worth to mention that twenty nine heterocyclic metabolites were recorded and including all the

(nitrogenous, sulphorus, oxygenated heterocyclic metabolites). Eleven heterocyclic were recorded in the dry sample and fluctuated between 0.03 - 1.7, but the fresh sample recorded 18 heterocyclic at low mass fractions 0.01 - 0.50.

Papaspyridi et al., [9] reported on the appetitesuppressing properties of the alkaloids in the P. ostreatus. 3-(2-indolyl)isocoumarin, which protected the plants against grazing animals. Though the compound has a pleasant sweet odor, it has a bitter taste, and animals tend to avoid it. Coumarins have shown some evidence of many biological activities, but they are approved for few medical uses as pharmaceuticals. Coumarin activity includes anti- (HIV virus, tumor, hypertension, arrhythmia, inflammatory, osteoporosis and septic) and analgesic. It is also used in the treatment of asthma and lymphedema [17,41]. Pyrrolo[1,2-a]pyrazine-1,4-dione,hexahydro-3-(2methylpropyl)-. Pyrrole is essential to the production of many different chemicals. N-methylpyrrole is a precursor to N-methylpyrrolecarboxylic acid, a buildingblock in pharmaceutical chemistry. Although there is a claim that pyrrole is used as an additive to cigarettes, it is typically listed as a constituent of tobacco smoke and not as an ingredient pyrrole. Also, 3-pyridinecarboxylic acid is used as a solvent and as a base. The same is true for certain derivatives: N-formylpiperidine is a polar aprotic solvent with better hydrocarbon solubility than other amide solvents, and 2,2,6,6-tetramethylpiperidine is a highly sterically hindered base, useful because of its low nucleophilicity and high solubility in organic solvents. Papaspyridi et al., [41] were identified benzoic acid, trans 3,4-dihydro-3,4,8-trihydroxy napthalen-1(2H)-one, 4-hydroxybenzaldehyde, indolo-3-carboxylic acid and uracil. 3-formyl-pyrrole, 4-hydroxy-benzoic acid, uridine, nicotinic acid and nicotinamide have bioactivity. 3-formyl pyrrole is a member of pyrrole exhibiting anticancer, antibacterial and antiinflammatory activities. In addition, 4-hydroxy-benzoic acid and its derivatives used in preparation of parabens which using in cosmetics and pharmaceutical industries, find important applications as dietary antioxidants, natural flavors and medicines. Moreover, uridine and its derivatives are viewed promising candidates as therapeutic agents for a variety of diseases. Sathyaprabha et al., [42] recorded that the Pleurotus species contains pyridine-3-carboxamide, 4-

dimethylamino-N-(2,4-difluorophenyl), piperidin-4carboxylic acid, aspidofractinine-3-methanol, (2à, 3á5à)-indolizine, 2-(4-methylphenyl)-, imidazolidine, 1, 3-dinitro, phenol, 2-methyl-4-(1, 1, 3, 3-tetramethylbutyl), aspidofractinine-3-methanol, (2à, 3á, 5à) and squalene [42-45].

### 3.8. Phenolic Compounds

Phenolic compounds were detected including phenol, 2,4-bis(1,1-dimethyl ethyl); in fresh samples in between 0.11 mass fraction but 2,5-di-tertbutylphenol only detected in dry sample at 0.71 mass fraction.

### 3.9. Aroma Compounds

Fifty five aroma compounds were recorded (27 esters, 9 ketones, 7 thiols, 5 alcholos, 4 terpenoids and 2 phenols and 1 aldehyde). Forty-two aroma compounds were recorded (4 alcohols, 2 benzaldehydes, 27 esters, 3 lactones, 1 phenol, 1 terpenoid, 3 thiol compounds and 1 acetate-3-mercapto butyric acid) by Moharram et al., [33]. Aroma compounds, such as volatile fatty acids or esters, lactones, aldehydes, alcohols and ketones which play a significant role in the production of food to improve its flavor. aroma compounds have high biological activity, low toxicity for using in folk medicine, food, perfume, cosmetic and pharmaceutical industries, as defoaming agents and to improve shelf-life and safety of minimally processed fruits [30-33]. The presence of thiols metabolites gives unpongee odor, undesirable taste lowering their food quality but increased the medicinal value. Many investigations recorded that the P. ostreatus is riches by many bioactive metabolites with pharmaceutical and nutraceutical interest [41-45].

### 3.10. Selenium Content

The selenium content was measured by using test methods ACAL-APR-51-00 and recorded (58.24 mg/kg for the fresh P. ostreatus sample and 100.31 mg/kg for the dry P. ostreatus sample). Pleurotus ostreatus was grown in coffee husks enriched with various concentrations of sodium selenite. The highest level of selenium absorption was obtained by adding 51 mg/kg of sodium selenite [6]. Consumption of one gm of dried P. ostreatus grown on substrate with 3.2 mg/kg of Se is enough to supply the amount of selenium recommended for adults, 55 µg/day. Pleurotus ostreatus is a very good Se accumulator, reaching 858 mg/kg when cultivated on substrate enriched with 102 mg/kg of Se. The capacity to accumulate Se was verified in Agaricus bisporus when the mushrooms were irrigated with water plus Se, as these mushrooms absorbed 52.8 mg/kg of Se [43]. selenium absorption rate by P. ostreatus were obtained when grown in coffee husks containing 12.8 mg/kg of Se. Selenium

content in *P. ostreatus* mushrooms grown in coffee husk without selenium enrichment ranged from 0.12 to 0.96 mg/kg; these levels could be considered low compared to other mushrooms found in natural conditions [24].

#### **4. CONCLUSIONS AND FUTURE PROSPECTS**

GC/MS analysis of the ethanolic extracts of the P. ostreatus samples, fresh sample recorded the highest numbers and highest mass fractions of the detected metabolites but the dry sample recorded the lowest numbers and amounts of the detected metabolites. Carboxylic acids and free fatty acids were recorded only in dry sample. Terpenoids followed by fatty acids and esters represented the highest metabolites detected in high mass fractions which are responsible about the bioactivity (which used in pharmacological and medicinal industries), aroma and flavoring of the mushroom (for give desirable fruit fragrances in food, perfume and cosmetic industries). The fresh mushroom sample is rich by aroma compounds more than the dry sample. As a vies veers the dry sample is rich by selenium more than the fresh mushroom. We recommended the using of the fresh mushroom as a source of the aroma compounds but the dry samples as a antioxidants.

### ACKNOWLEDGEMENTS

We thank Prof **Pavel Kalač** (Dept. of Applied Chemistry University of South Bohemia Ceske Budejovice Czech Republic) & Prof M.S. Abady (Chemistry Department, Faculty of Science, Assiut University, Assiut, Egypt) for the critical chemical revision of the detected metabolites in the manuscript. We also thank Prof Mohamed Foaad the head of the Agricultural Mushroom Production Unit in Assiut University and his team members are much acknowledged for Assiut University, Egypt, are also much acknowledged for help in the determination of metabolites found in the present study.

### REFERENCES

- [1] Kummer P. Der Führer in die Pilzkunde, 1<sup>st</sup> ed. 1871. en.wikipedia.org/wiki/Paul\_Kummer
- [2] Kaufert F. The biology of *Pleurotus corticatus* Fries. Minnesota Agricul Exper Station Bulletin, 1936; 114. en.wikipedia.org/wiki/Pleurotus\_ostreatus
- [3] Patil SS, Ahmed SA, Telang SM, Baig MM. The nutritional value of *Pleurotus ostreatus* Kumm cultivated on different lingo cellulosic agro-wastes. Innov Rom Food Biotechnol 2010; 7: 66-76. www.bioaliment.ugal.ro/revista/7/paper% 2079
- [4] Miguel JBG, Mirna EE, Tetsuya O. Volatile compounds secreted by the oyster mushroom *Pleurotus ostreatus* and

their antibacterial activities. J Agric Food Chem 1997; 45: 40-9. DOI:10.1021/jf960876i

- [5] Çağlarirmak N. The nutrients of exotic mushrooms Lentinula edodes and Pleurotus species and an estimated approach to the volatile compounds. Food Chem 2007; 105: 1188-94. <u>http://dx.doi.org/10.1016/j.foodchem.2007.02.021</u>
- [6] da Silva MCS, Naozuka J, da Luz JMR, de Assunço LS, Oliveira PV, Vanetti MCD, Bazzolli DMS, Kasuya MCM. Enrichment of *Pleurotus ostreatus* mushrooms with selenium in coffee husks. Food Chem 2012; 131: 558-63. http://dx.doi.org/10.1016/j.foodchem.2011.09.023
- [7] Parikh P, McDaniel MC, Ashen D, Miller JI, Sorrentino M, Chan V, Blumenthal RS, Sperling LS. Diets and cardiovascular disease an evidence-based assessment. J Am College Cardiol 2005; 45: 1379-87. http://dx.doi.org/10.1016/j.jacc.2004.11.068
- [8] Pedneault K, Angers P, Avis TJ, Gosselin A, Russell J, Tweddell RJ. Fatty acid profiles of polar and nonpolar lipids of *Pleurotus ostreatus* and *P. cornucopiae* var. *citrinopileatus* grown at different temperatures. Mycol Res 2007, 111: 1228-34.

http://dx.doi.org/10.1016/j.mycres.2007.06.014

- [9] Papaspyridi LM, Aligiannis N, Topakas E, Christakopoulos P, Skaltsounis AL, Fokialakis N. Submerged fermentation of the edible mushroom *Pleurotus ostreatus* in a batch stirred tank bioreactor as a promising alternative for the effective production of bioactive metabolites. Molecules 2012; 17: 2714-24. http://dx.doi.org/10.3390/molecules17032714
- [10] Gregori M, Švagelj M, Pohleven J. Cultivation techniques and medicinal properties of *Pleurotus* spp. Food Technol Biotech 2007; 45: 238-49.
- [11] Yilmaz N, Solmaz M, Türkekul I, Elmastas M. Fatty acid composition in some wild edible mushrooms growing in the middle Black Sea region of Turkey. Food Chem 2006; 99: 168-74. http://dx.doi.org/10.1016/i.foodchem.2005.08.017
- [12] Mizuno T. The Extraction and Development of Antitumor-Active Polysaccharides from Medicinal Mushrooms in Japan (Review). Int J Med Mushrooms 1999; 1: 9-29. www.dl.begellhouse.com/.../708ae68d64b17c52,6f35ea.
- [13] Wasser SP, Weis AL. Medicinal properties of substances occurring in higher basidiomycetes mushrooms: current perspectives (Review). Int J Med Mushrooms, 1999; 1: 47-50. www.deepdyve.com/.../fatty-acid-composition-in-some-
- [14] Wang H, Gao J, Ng TB. A new lectin with highly potent antihepatoma and antisarcoma activities from the oyster mushroom *Pleurotus ostreatus*. Biochem Biophys Res Commun 2000 275: 810-6. <u>http://dx.doi.org/10.1006/bbrc.2000.3373</u>
- [15] Wang D, Sakoda A, Suzuki M. Biological efficiency and nutritional value of *Pleurotus ostreatus* cultivated on spent beer grain. Bioresour Technol 2001; 78: 293-300. <u>http://dx.doi.org/10.1016/S0960-8524(01)00002-5</u>
- [16] Eman Mostafa M. Chemical profile, agaritine content and selenium in *Agaricus bisporus*. Braz Arch Biotechnol 2012; 55: 911-20. http://dx.doi.org/10.1590/S1516-89132012000600015
- [17] Patel Y, Naraian R, Singh VK. Medicinal properties of *Pleurotus* species oyster mushroom-A Review. World J Fungal Plant Biol 2012; 3: 1-12. DOI: 10.5829/idosi.wjfpb.2012.3.1.303
- [18] Oyetayo VO, Ariyo OO. Antimicrobial and antioxidant properties of *Pleurotus ostreatus* (Jacq: Fries) cultivated on different tropical woody substrates. J Waste Conv Bioprod Biotechnol 2013; 1: 28-32. doi: 10.5147/jwcbb.2013.0121
- [19] Zhao L, Zhao G, Zhao Z, Chen P, Tong J, Hu X. Selenium distribution in a Se-enriched mushroom species of the genus *Ganoderma*. J Agric Food Chem 2004; 52: 3954-9. http://dx.doi.org/10.1021/jf049965i

[20] Munoz AHS, Kubachka K, Wrobel K, Corona JFG, Yathavakilla SKV, Caruso JA, et al. Se-enriched mycelia of *Pleurotus ostreatus*: Distribution of selenium in cell walls and cell membranes/citosol. J Agric Food Chem 2006; 54: 3440-4

http://dx.doi.org/10.1021/jf052973u

- [21] Finley JW, Sigrid-Keck A, Robbins RJ, Hintze KJ. Selenium enrichment of broccoli: Interactions between selenium and secondary plant compounds. J Nutr 2005; 135: 1236-8. jn.nutrition.org/content/135/5/1236.full?related.
- [22] Finley JW, Bioavailability of selenium from foods. Nutr Rev 2006; 64: 146-51. http://dx.doi.org/10.1111/i.1753-4887.2006.tb00198.x
- [23] Gergely V, Kubachka KM, Mounicou S, Fodor P, Caruso JA. Selenium speciation in *Agaricus bisporus* and *Lentinula* edodes mushroom proteins using multi-dimensional chromatography coupled to inductively coupled plasma mass spectrometry. J Chromatogr A 2006; 1101: 94-102. http://dx.doi.org/10.1016/j.chroma.2005.09.061
- [24] Silva MCS, Naozuka J, Oliveira PV, Vanetti MC, Bazzolli DMS, Costa NMB, et al. In vivo bioavailability of selenium in enriched *Pleurotus ostreatus* mushrooms. Metabolomics 2010; 2: 162-6. DOI:10.1039/B915780H
- [25] Sieja K, Talercszyk M. Selenium as element in the treatment of ovarian cancer in women receiving chemotherapy. Gynecol Oncol 2004; 96: 559-61. <u>http://dx.doi.org/10.1016/j.ygyno.2004.11.016</u>
- [26] Mattila P, Könkö K, Eurola M, et al. Contents of vitamins, mineral elements, and some phenolic compounds in cultivated mushrooms. J Agric Food Chem 2001; 49: 2343-8. <u>http://dx.doi.org/10.1021/ijf001525d</u>
- [27] Mattila P, Lampi AM, Ronkainen R, Toivo J, Piironen V. Sterol and vitamin D<sub>2</sub> contents in some wild and cultivated mushrooms. Food Chem 2002; 76: 293-8. <u>http://dx.doi.org/10.1016/S0308-8146(01)00275-8</u>
- [28] Zhang ZM, Wu1 WW, Li1 GK. A GC/MS study of the volatile organic composition of straw and oyster mushrooms during maturity and its relation to antioxidant activity. J Chromatographic Sci 2008; 46: 690-6. <u>http://dx.doi.org/10.1093/chromsci/46.8.690</u>
- [29] Shi YL, James AE, Benzie IF, Buswell JA. Proteoglycans Intl. mushroom derived preparations in the prevention of H<sub>2</sub>O<sub>2</sub>induced oxidative damage to cellular DNA. Teratog Carcinog Mutagen 2002; 22: 103-11. <u>http://dx.doi.org/10.1002/tcm.10008</u>
- [30] Daigle P, Gélinas P, Leblanc D, Morin A. Production of aroma compounds by *Geotrichum candidum* on waste bread crumb. Food Microbiol 1999; 16: 517-22. <u>http://dx.doi.org/10.1006/fmic.1999.0269</u>
- [31] Dastager SG. Aroma compounds. In: Biotechnol Agro-Ind Resid Utiliz Nigam PS, A. Pandey (Eds), Kerala, India 2009; pp. 105-127. www.academicjournals.org/.../journal 1393857014\_AJPS-%20January%20..
- [32] Lanciotti R, Gianotti A, Patrignani F, Belleti N, Guerzani ME, Gardini F. Use of natural aroma compounds to improve shelflife and safety of minimally processed fruits. Trends Food Sci Technol 2004; 15: 201-8. http://dx.doi.org/10.1016/j.tifs.2003.10.004
- [33] Zawirska-Wojtasiak R, Siwulski M, Mildner-Szkudlarz S, Erwin Wąsowicz E. Studies on the aroma of different species

Received on 26-02-2014

Accepted on 07-04-2014

Published on 15-04-2014

DOI: http://dx.doi.org/10.6000/1927-3037.2014.03.01.2

© 2014 Eman Mostafa M. and Farghaly; Licensee Lifescience Global.

This is an open access article licensed under the terms of the Creative Commons Attribution Non-Commercial License (<u>http://creativecommons.org/licenses/by-nc/3.0/</u>) which permits unrestricted, non-commercial use, distribution and reproduction in any medium, provided the work is properly cited.

and strains of *Pleurotus* measured by GC/MS, sensory analysis and electronic nose. Acta Sci Pol Technol Aliment 2009; 8: 47-61. books.google.com/books?isbn=364227386

- [34] Moharram MA, Eman Mostafa M, Ismail MA. Chemical profile of *Monascus ruber* strains. Food Technol Biotechnol 2012; 50: 490-9. www.idosi.org/gjbb/gjbb9(1)14/1.
- [35] Barros L, Baptista P, Correia DM, Casal S, Oliveira B, Ferreira ICF. Fatty acid and sugar compositions, and nutritional value of five wild edible mushrooms from Northeast Portugal. Food Chem 2007; 150: 140-5. http://dx.doi.org/10.1016/j.foodchem.2007.03.052
- [36] Hadar Y, Cohenar EZI. Chemical composition of the edible mushroom *Pleurotus ostreatus* produced by fermentation. Appl Environ Microbiol 1986; 51: 1352-4. www.ncbi.nlm.nih.gov > ... > v.51(6); Jun 1986
- [37] Suutari M. Effect of growth temperature on lipid fatty acids of four fungi (Aspergillus niger, Neurospora crassa, Penicillium chrysogenum, and Trichoderma reesei). Arch Microbiol 1995; 164: 212-6.

http://dx.doi.org/10.1007/BF02529973

- [38] Bisko NA, Dudka NA. Biology and cultivation of edible mushrooms of the genus *Pleurotus*. Naukova Dumka 1987. wsmbmp.org/.../4MU-165%20Bilay%20OK.doc
- [39] Bisko NA, Bilay VT. Some physiological aspects of the cultivation of *Lentinula edodes* (Berk.) Singer In: DJ Royse (ed.). Proceed. II International Conf. Mushroom Biology and Mushroom Products. The Pennsylvania State University 1996; 381-386. www.srcosmos.gr/.../generic\_pinakas.aspx? pinakas
- [40] El Enshasy H, Hatti-Kaul R. Mushroom Immunomodulators: unique molecules with unlimited applications. Trends Biotechnol 2013; 31: 668-77. <u>http://dx.doi.org/10.1016/j.tibtech.2013.09.003</u>
- [41] Bobek P, Ginter E, Jurčovičová M, Kuniak L. Cholesterollowering effect of the mushroom *Pleurotus ostreatus* in hereditary hypercholesterolemic rats. Ann Nutr Metab 1991; 35: 191-5. http://dx.doi.org/10.1159/000177644
- [42] Sarangi X, Ghosh D, Bhutia SK, Mallick SK, Maiti TK. Antitumor immunomodulating effects of *Pleurotus ostreatus* mycelia-derived proteoglycans. Int Immunopharmacol 2006; 6: 1287-97. http://dx.doi.org/10.1016/j.intimp.2006.04.002

[43] Papaspyridi LM, Aligiannis NN, Christakopoulos P, Skaltsounis AL, Fokialakis N. Production of bioactive metabolites with pharmaceutical and nutraceutical interest by submerged fermentation of *Pleurotus ostreatus* in a batch stirred tank bioreactor. 11<sup>th.</sup> International Congress on Engineering and Food. Procedia Food Sci 2011; 1: 1746-52. http://dx.doi.org/10.1016/j.profoo.2011.09.257

- [44] Sathyaprabha G, Kumaravel S, Panneerselvam A. Studies on photochemical and vitamin analysis of *Pleurotus platypus* and Pleurotus oeus by GC/MS and HPLC technique. Int J Pharm Sci Res 2011; 2: 2816-21. www.ijpsr.com
- [45] Spolar MR, Schaeffer EM, Beelman RB, Milner JA. Selenium enriched Agaricus bisporus mushrooms suppress 7,12dimethlyben[a] antharacene bioactivation in mammary tissue. Cancer Lett 1999; 138: 145-50. http://dx.doi.org/10.1016/S0304-3835(99)00003-8